







Hydrostatic BRUSH CUTTERS

Outstanding performance



GRILLO builds machines with man in mind, to transform work into pleasure

For over 25 years Grillo has been designing and manufacturing special grass cutting machines for different working conditions.

These high-performance machines are able to meet the many requirements of both the professional and private users.

The construction of every part and the use of high quality components, from the simplest to the most complex, is the result of careful and accurate choices.

The frames, the cutting equipment and every mechanical component are built, painted and tested in Grillo's factories in Italy using the best materials and the most modern technologies to guarantee high, constant and 100% controlled quality.

Each stage of the assembly process is performed meticulously and the testing phases are carried out by specialised personnel: all machines are subjected to a final test cycle with the engine running in order to check all functions.

This is a further guarantee of quality for each product delivered.



Special grass cutting machines

There are difficult environments, with slopes, uneven terrain and narrow areas: Grillo knows how to tackle them!

A wide range of safe and effective machines for cutting grass, undergrowth, brambles and woody shrubs, with cutting equipment that offers high efficiency and fast operation.

The hydrostatic transmission, to always have the right speed for every situation, the tractor wheels, the optimal weight distribution, the differential lock, fast adjustments and comfortable driving are just some of the features of Grillo's special grass-cutting machines!

The range includes both walk-behind and ride-on machines.

2 - Hydrostatic Brush Cutters Grillo

GH 8 - GH 9

These machines are equipped with a hydrostatic transmission and speed ranges continuously from 0 to 6 km/h in forward gear and from 0 to 3 km/h in reverse gear.

Hydrostatic all purpose flails

The GH 8 and GH 9 are hydrostatic all purpose flails ideal for clearing rural areas, cutting tall grass, shrubs or pruning residues, even on slopes. Because of their compact size and perfect weight distribution, they are easy to handle in all work situations, in agriculture and in the maintenance of professional and private green areas.

All controls are practically positioned, the machine's operating control can be operated with one hand.

The parking brake is foot-operated. The flail mowers have a cutting width of 58 cm and 85 cm respectively, and are equipped with a rotor with 14 / 20 pairs of "Y" shaped blades that can grind leaves, pruning branches, plant residues, and remove plants once harvesting is complete. The cutting height for the GH 8 is adjusted with spacers and ranges from 2 to 6 cm, whereas for the GH 9 it is continuously adjustable and ranges from 3 to 11 cm.



The GH 8 and GH 9 are equipped with a 3-teeth PTO coupling to connect several attachments.





for GH 8 - GH 9 for GH 8 - GH 9









CL 62M

Progressive cutting height adjustment via crank handle

Practical and easy to handle hydrostatic brush cutter

The manoeuvrability of this hydrostatic brush cutter makes cutting tall grass and undergrowth quick and effective.

Excellent performance on uneven terrain with plenty of obstacles. The perfect weight balance and the special tractor tyres ensure grip in all conditions and are suitable for private and professional use.

In **agriculture** it is well suited for mowing in orchards and olive groves. On slopes and hillsides it is possible to lock the front wheel parallel to the rear wheels to facilitate cutting. The cutting deck is **single-blade** with a diameter of 62 cm, the blade has shockproof **floating** ends with mulching effect. The hydrostatic transmission allows continuous speed adjustment.

The maximum forward speed is 4.7 km/h.





The CL 62M can be easily positioned vertically by simply resting the handlebar on the ground.

This makes **maintenance and cleaning** of the cutting deck very easy.

The cutting deck is made entirely of steel and the cutting height can be adjusted from a minimum of 5 up to 11 cm. The adjustment is progressive via a crank handle, which is very easy to operate.

Tall grass, brushwood, reeds and shrubs are directed into the deck and cut by the special steel blade. The cutting deck belt tension is self-adjusting and the belt always works in a straight line.

The front wheel of the cutting deck is solid **puncture-proof!**





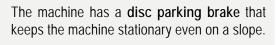
The CL 62M is fitted with a OHV single cylinder petrol engine, 179 cc, 4.5 HP with a 1.6 L fuel tank and forced lubrication system, allowing the machine to work on slopes up to 30°.



The CL 62M is fitted with a single-blade with floating ends suitable for any working condition, which is particularly effective for shredding tall grass (mulching effect).



The CL 62M can be fitted with anti-drift steel toothed discs as an optional for greater grip on slippery and very steep slopes.



A lever allows the wheels to be disconnected from the transmission to facilitate transfers when the engine is switched off.



in height to meet the needs of all users, and sideways to facilitate cutting in difficult areas such as under low branches or obstacles.





CL 75

Differential lock

Progressive cutting height adjustment via crank handle

Versatile hydrostatic brush cutter for any working condition!

The CL 75 is a hydrostatic brush cutter with differential lock especially designed to cut tall grass and shrubs, even on slopes. The perfect weight balance and special tractor tyres ensure grip in all conditions. The single-blade cutting deck with floating ends is always parallel to the ground, providing a good finish even when mowing lawns. It is a brush cutter suitable for professional and private green areas maintenance.

In agriculture it is ideal for cutting in orchards and olive groves.

The cutting deck of the CL 75 is entirely made of steel, the cutting height can be adjusted from 5 to 15 cm, the adjustment is progressive via crank handle. All controls are in a practical position, including the handlebar adjustment levers.








The CL 75 can be easily positioned vertically by simply resting the handlebar on the ground. This makes maintenance and cleaning of the cutting deck very easy.

The front wheel can be locked for hillside cutting, making work much easier. Furthermore, the engine is equipped with a forced **lubrication pump**, which allows work on steep slopes without damaging the engine.

Using the lever on the handlebar it is possible to continuously adjust the speed from 0 to 6 km/h in forward gear, and up to 3.5 km/h in reverse gear.

The CL 75 has a disc parking brake that keeps the machine stationary even on a slope.





The CL 75 is fitted with a GXV 390 petrol engine. The single-cylinder engine has a displacement of 389 cc and features state-of-the-art technology to ensure reliability such as overhead valves, low emissions, low fuel consumption, high performance and minimal vibration.

Even on the steepest slopes and uneven terrain, cutting has never been easier thanks to the tractor tyres, the differential lock and the possibility of locking the front wheel parallel to the rear wheels.

The maximum cutting height of 15 cm is ideal when the terrain is very uneven to avoid accidentally hitting the ground.

The blade ends of the cutting deck are shaped with a special profile to minimise noise during work and ensure an excellent cutting quality even on English-style lawn.











7.15 - 7.18

Differential lock

Service brakes on all 4 wheels



This hydrostatic singel-blade brush cutter with differential lock and 4-wheel service brakes is ideal for clearing tall grass, brushwood and brambles on slopes and uneven ground. The Grillo Climber 7 tackles slopes safely and is effective in clearing rural areas, in agriculture and in green areas maintenance. The extreme manoeuvrability, smooth steering and speed of work make the Grillo Climber 7 quick and efficient, yet simple and enjoyable to use. The single-blade cutting deck has a working width of 85 cm. The extremely small turning radius of only 45 cm allows to move in tight areas.

The pivoting front axle and the tractor tyres ensure grip and traction on uneven, low-adherence terrain.





The 7.15 version is fitted with a 12 HP engine (15 HP Gross Power) while the 7.18 version is fitted with a 15.2 HP engine (18 HP Gross Power). The tank has a capacity of 7 L with a level indicator on the cap.

The transmission is made up of a hydrostatic axle and oil cooling fan, which is essential to increase and ensure the efficiency of the transmission by reducing the operating temperature.

The mechanical differential lock is fitted as standard and is operated via a pedal, which is useful for overcoming gradients in low-grip conditions and when the ground is extremely uneven.

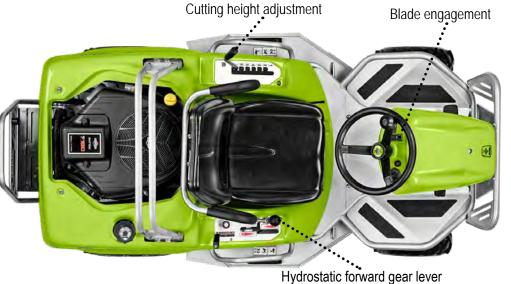
The front wheels have a puncture-proof treatment to work in the harshest conditions!

The Climber 7 is compact, with a low centre of gravity and optimal weight distribution, and is built for maximum stability and operator safety.

The low ground clearance makes the Climber 7 ideal for work under canopy.







The blades are engaged via an electric button near the steering wheel. The cutting height ranges from 3.5 to 8.5 cm and can be adjusted from the driver's seat using a lever with 6 cutting positions. The same lever has an additional transfer position that allows the whole cutting deck to be raised further off the ground, automatically stopping the rotation of the blades to easily overcome kerbs and obstacles. The cutting deck belt tension is self-adjusting. The whole cutting deck is kept parallel to the ground at all times, ensuring a high quality cut even after years of use.

8.22

Hydrostatic ride on brush cutter with outstanding performance

The Grillo Climber 8.22 is a single-blade hydrostatic brush cutter, featuring innovative solutions for high performance.

It is equipped with a professional hydrostatic axle with built-in differential lock and 4-wheel service brake, electromagnetic clutch, extremely smooth steering, cutting deck with grass baffle included, and a very wide cutting height range that allows for quicker and more agile transfers even over bumps and humps. It delivers high performance on slopes when cutting undergrowth and tall grasses, and is widely used in agriculture, ideal for vineyard maintenance and in olive groves for work under canopies.

The turning radius is 60 cm. The transfer speed ranges from 0 to 10 km/h.

The 18x9.50-8 rear wheels increase comfort and safety on slopes.



The Climber 8.22 is fitted with a 7220 Professional Series, 18 HP (22 HP Gross Power) petrol engine with 7 L tank and level indicator on the cap. The two-cylinder engine with overhead valves and cast iron cylinders has a displacement of 656 cc and features state-of-the-art solutions that ensure reliability, low emissions, low fuel consumption, high performance and minimal vibrations.

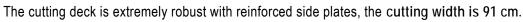
The air filter is easy to access for quick cleaning. The stainless steel exhaust muffler of the Climber 8.22 is designed by Grillo "Grillo Super Silent" for high noise reduction.

The Climber 8.22 is compact, with a low centre of gravity, an optimal weight distribution, and is built for maximum stability and operator safety and comfort.

The 4-wheel service brake, which can be activated via foot pedal, ensures maximum safety even downhill.

The front wheels have anti-puncture treatment as standard.

The grass baffle is housed on the cutting deck body and can be inserted underneath the bulkhead if required, allowing for better grass distribution when mowing English-style lawns.



The blades are engaged via an electric button near the steering wheel.

The **cutting height ranges from 3.5 to 11 cm** and is adjusted via a practical lever on the side of the seat.

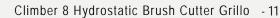
The cutting deck belt tension is self-adjusting.





The blade is made of special steel with oscillating double-edged ends: service life can be maximised by turning the blade over once the first cutting edge has worn away. The blade has a special shape that ensures low power consumption and reduced noise.





A hydrostatic ride on brush cutter for every need

Extremely sturdy hydrostatic single-blade brush cutter with differential lock and 4-wheel service brake, ideal for cutting tall grass and woody shrubs even on slopes and uneven ground.

The Climber 9 is able to tackle slopes safely, it is effective in clearing rural areas, in agriculture, working under canopies, in professional green areas maintenance and for any intensive use. It is manoeuvrable, the smooth steering and the working speed make this brush cutter extremely effective and efficient, yet enjoyable to use. It is compact, with a low centre of gravity and optimal weight distribution, offering maximum stability and safety for the operator in all working conditions.

9.22 - 9.18



The Climber model 9.22 is fitted with an Intek 7220 Prof. Series 18 HP (22 HP Gross Power) engine, has a comfort seat with armrests, tall roll bar. The 9.18 model is fitted with an Intek 7180 15.2 HP (18 HP Gross Power) engine, damped seat, low roll bar.

In both models the engines are twin-cylinder with overhead valves and cast iron cylinders, displacement 656 cc.

They feature low emissions, low fuel consumption, high performance and minimal vibration.

The pivoting front axle and tractor tyres provide grip on uneven, low-adhesion terrain.

They tackle the steepest slopes easily and safely!











The extremely small turning radius of only 38 cm allows to move in tight areas.

The low ground clearance makes them ideal for work under canopies. To further increase operator safety when driving downhill, they are equipped with 4-wheel service brake operated via a foot pedal, which combined with the differential lock ensure maximum grip.



Special anti-grass protections



The single-blade cutting deck has a working width of 91 cm. The design of the cutting deck makes it resistant to impacts with stones. The large-diameter blade shaft and the cutting transmission ensure reliability even under the toughest working conditions for many hours in total safety. The cutting height ranges from a minimum of 3 cm to a maximum of 9 cm.

The cutting blade is made of special steel with a particular lowimpact anti-noise shape, and has reversible knives (doubleedged, they can be turned over once worn) that retract in the event of impact. The cutting deck is equipped with protective side quards that can be raised to ease maintenance and cleaning.

The cutting deck can be supplied with a mulching kit.

9.27

The TOP of the 2WD range of hydrostatic ride on brush cutters

The 9.27 model is at the top of the Climber 9 series range; it has been specifically designed for the professional operator who requires maximum productivity in the toughest conditions.

It stands out for its powerful engine, higher working speed (11.5 km/h), wider cutting deck (98 cm), more robust side guards, and taller front and rear wheels (rear 18x8.50-8, front 3.50-6).

The taller wheels increase the ground clearance by 8 cm and the maximum cutting height is 13.5 cm.

The Climber 9.27 is built with a new chassis, with the wheelbase and the driving space increased by 11 cm to improve comfort and stability.





The cutting height adjustment is progressive and assisted via a balanced lever with automatic locking in any position. The cutting deck locks automatically when the lever is released.

treatment to work in the harshest conditions!

The Climber 9.27 is equipped with a twincylinder, 4-stroke 8270 Commercial Turf series petrol engine with a net output of 22 HP (27 HP Gross Power).

The Climber 9.27 tackles the steepest slopes easily and safely!

The front wheel supports are equipped with bearings to further smoothen the steering, the turning radius is 70 cm.

The clutch is electromagnetic.

The hydraulic oil cooling coil has been enlarged and the hydraulic oil tank is located inside a lateral panel, which is easy to check.

Two side handles, an object holder and a 12volt socket have been added to improve the machine's practicality.

Fuses are located under the steering wheel









Grass baffle

The cutting blade is designed to resist the load for which the machine is built, has reversible floating ends with double cutting edges (they can be turned over once worn) and a special antinoise shape. The cutting deck is equipped with very robust side guards and comes as standard with a special baffle, which can be used if necessary to distribute the cut grass more evenly thus greatly improving the quality of the finish when working on lawns.

Permanent 4WD hydrostatic brush cutter

AWD 27 AWD 22

The Grillo Climber 10 in the AWD 22 and AWD 27 versions is a UNIQUE and UNPARALLELED hydrostatic brush cutter.

The permanent 4 wheel drive together with the powerful engine make it brilliant even on steep slopes and on terrain with reduced grip. The cutting performance even on very tall grass and shrubs with a diameter of up to 2.5 cm, makes this brush cutter ideal for agriculture and professional use. The compact dimensions, designed for the best performance on slopes, and the Kanzaki hydrostatic transmission with rear axle differential lock offer maximum safety for the user, reliability in every situation and unprecedented stability.





Climber 10 Hydrostatic Brush Cutter Grillo - 17

Continuously adjustable cutting height Differential lock Electromagnetic clutch 70 cm inner steering radius

When work has no limits

The Grillo Climber 10 AWD 27 is fitted with a 4-stroke twin-cylinder petrol engine 8270 Commercial, 22 HP (27 HP Gross Power).

The Climber 10 AWD 22 is fitted with a 4-stroke twin-cylinder petrol engine 7220 Professional, 18 HP (22 HP Gross Power).

Both engines are equipped with a special professional air filter for dusty areas that is easily accessible for routine cleaning, a stainless steel muffler with high noise reduction, and a 13 L fuel tank with a large filling port for easy filling and a level indicator on the cap.

The driving controls are ergonomic and the forward lever allows for precise selection of the right speed.

With the aid of the service brake pedal, the forward lever automatically returns to neutral and the rear axle is braked.

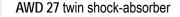


Fast transfers with a maximum speed of 9 km/h. In case of very uneven terrain it is possible to raise the cutting deck up to 13.5 cm from the ground.

Maximum driving comfort: the AWD 27 is fitted as standard with a Grammer seat with spring adjustment according to the operator's weight and lumbar adjustment.

In addition, the whole seat frame is cushioned by two shock absorber units.

The AWD 22 is fitted with an adjustable damped seat for optimal comfort even after many hours of work.



The large tractor tyres provide more grip and comfort on rough terrain.

The AWD 22 is fitted with 4.00-8 tractor front tyres and 20x10.00-8 tractor rear tyres.

The AWD 27 is fitted with 16x6.50-8 tractor front tyres and 20x10.00-8 tractor rear tyres.

The front tyres on both models have anti-puncture treatment as standard.

The steering and pivoting front axle is fitted with a hydraulic system that, combined with the differential on the rear axle, maintains permanent 4-wheel drive, even at maximum steering angle and without any wheel slip. One of the great advantages of four-wheel drive is the ability to stop downhill and reverse using only the forward lever, always without slipping and in maximum safety.

The hydrostatic motors on the front axle are protected by a steel guard.

A baffle (standard on AWD 27) is housed in the upper part of the cutting deck. When fitted inside the cutting deck, it distributes the grass evenly and improves cutting quality on lawns.





Attachments

In winter the hydrostatic brush cutters can be a valuable help in clearing snow from driveways, paths and paved areas.

The Climber models can be fitted with a snow blade attachment and the GH models with snow thrower, blade and sweeper attachments.





Accessory						
	Cutter bar	Orientable sweeper	Snow blade	Snow thrower	Weed brush	
Applicable on	GH 8 - GH 9	GH 8 - GH 9	GH 8 - GH 9	GH 9	GH 9	

Technical data

	Engine	Drive	Fuel tank capacity	Speed	Cutting system	Cutting width	Cutting height	
GH 8	Loncin G 200 FA Recoil starter 196 cc, one-cylinder, 5.5 HP - 4.1 kW net power petrol air-cooled engine, oil bath air filter	Hydrostatic	3,0 L	Continuously variable from 0 to 6 km/h, reverse gear from 0 to 3 km/h	Roller with 14 pairs of Y-shaped blades	58 cm	Cutting height adjustment from 2 to 6 cm via spacers	
GH 9	Honda GX 270 Recoil starter 270 cc, one-cylinder, 8.4 HP - 6.3 kW net power petrol air-cooled engine, oil bath air filter	Hydrostatic	5,3 L	Continuously variable from 0 to 6 km/h, reverse gear from 0 to 3 km/h	Roller with 20 pairs of Y-shaped blades	85 cm	Progressive cutting height adjustment from 3 to 11 cm via crank handle	
CL 62M	Kawasaki FJ180V OHV with oil pump Recoil starter 179 cc, one-cylinder, 4.5 HP - 3.4 kW net power, petrol air-cooled engine, dry air filter	Hydrostatic	1,6 L	Continuously variable from 0 to 4,7 km/h, reverse gear from 0 to 3 km/h	Single blade mulching with impact-proof floating ends	62 cm	Progressive cutting height adjustment from 5 to 11 cm via crank handle	
CL 75	Honda GXV 390 OHV Recoil starter 389 cc, one-cylinder, 10.2 HP - 7.6 kW net power, petrol air-cooled engine, dry air filter	Hydrostatic	2,1 L	Continuously variable from 0 to 6 km/h, reverse gear from 0 to 3.5 km/h	Single blade with impact-proof floating ends	75 cm	Progressive cutting height adjustment from 5 to 15 cm via crank handle	

The profile and sturdiness of the blade and the coupling to the machine make this solution effective in all snow conditions; without the risk of damaging pavements or kerbs, because of the special support plates, the rubber end and adjustable retention springs.

In addition, the Rally chains provide maximum grip for the drive wheels.

The coupling bracket is easily fitted to the machine and can be left in place even when the blade is not in use; fitting the blade is quick and requires no tools or spanners.





						50.675			
Accessory	Pa		190	9		7			
	Damped seat kit	Mulching-kit	Twin-wheel kit	Rotating beacon kit	Snow chains	Snow blade coupling	Snow blade coupling	Snow blade coupling	Snow blade
Applicable	Climber 7 Climber 8.22 Climber 9.27 Climber 10 AWD 22	Climber 8.22 Climber 9.18 Climber 9.22	Climber 9.18 Climber 9.22	Climber 9.27 Climber 10 AWD 27	GH 8 - 9 - Climber 7 Climber 8.22 Climber 9.18 - 9.22 Climber 10	Climber 7	Climber 8.22	Climber 9.18 - 9.22 Climber 10	Climber 7 Climber 8.22 Climber 9.18 - 9.22 Climber 10


Cutting deck	Wheels	Handlebar	Hourly cutting capacity	Standard equipment	Available on demand	Weight	
Rear discharge with pivoting paddles front opening	4.00-8 / 16x6.50-8 Tractor wheels Solid, puncture-proof front wheel	Quickly adjustable in height and sideways	1900 m²/h	Parking brake via pedal	68 cm all purpose flail Cutter bar Orientable sweeper Snow blade Snow chains Scarifier kit	135 kg	GH 8
Rear discharge with pivoting paddles front opening	16x6.50-8 / 4.00-8 Tractor wheels Solid, puncture-proof front wheel	Quickly adjustable in height and sideways	2200 m²/h	Parking brake via pedal	All purpose flail 68 cm Cutting bar Orientable sweeper Snow thrower Snow blade Weed brush Snow chains Scarifier kit	165 kg	GH 9
Rear discharge with tilting front opening	4.00-8 Tractor wheels Solid, puncture-proof front wheel	Quickly adjustable in height and sideways	2000 m²/h	Parking brake	Anti-drift toothed discs Air filter snorkel kit	98 kg	CL 62M
Rear discharge with tilting front opening	4.00-8 Tractor wheels Solid, puncture-proof front wheel	Quickly adjustable in height and sideways	2500 m²/h	Parking brake Differential lock	Twin-wheel kit Steel wheels	140 kg	CL 75

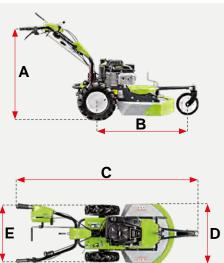
TECHNICAL DATA

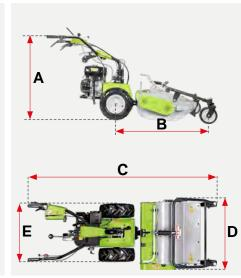
	Engine	Drive	Fuel tank capacity	Clutch	Cutting system	Cutting width	Cutting height
CLIMBER 7.15	Loncin LC1P92F Electric starter with 12V battery 452 cc, single-cylinder, 12 HP (15 HP Gross Power), petrol air-cooled engine, dry air filter with interchangeable paper air cartridge	Hydrostatic 2WD	7 L	Electromagnetic PTO clutch	Single blade with impact-proof floating	85 cm	From 3.5 to 8.5 cm, 6 cutting position plus
CLIMBER 7.18	Briggs & Stratton Intek 7180 Electric starter with 12V battery 656 cc, double-cylinder, 15.2 HP (22 HP Gross Power), petrol air-cooled engine, dry air filter with interchangeable paper air cartridge	Forward gear 0 - 9 km/h Reverse gear 0 - 6 km/h	, L	with blade brake	ends	03 UII	one transfer position
CLIMBER 8.22	Briggs & Stratton Professional 7220 OHV Electric starter with 12V battery 656 cc, double-cylinder, 18 HP (22 HP Gross Power), petrol air-cooled engine, dry air filter with interchangeable paper air cartridge	Hydrostatic 2WD Forward gear 0 -10 km/h Reverse gear 0 - 6 km/h	7 L	Electromagnetic PTO clutch with blade brake	Single blade with impact-proof floating ends	91 cm	Continuously adjustable at any position from 3.5 to 11 cm
CLIMBER 9.18	Briggs & Stratton Intek 7180 Electric starter with 12V battery 656 cc, double-cylinder, 15.2 HP (18 HP Gross Power), petrol air-cooled engine, dry air filter with interchangeable paper air cartridge	Hydrostatic 2WD Forward gear 0 -10 km/h	13 L	Electromagnetic PTO clutch	Single blade with impact-proof floating ends	91 cm	From 3.2 to 9 cm, 4 cutting position plus one transfer position
CLIMBER 9.22	Briggs & Stratton Professional 7220 OHV Electric starter with 12V battery 656 cc, double-cylinder, 18 HP (22 HP Gross Power), petrol air-cooled engine, dry air filter with interchangeable paper air cartridge	Reverse gear 0 - 6 km/h	10 E	with blade brake			
CLIMBER 9.27	Briggs & Stratton Commercial 8270 OHV Electric starter with 12V battery 724 cc, double-cylinder, 22 HP (27 HP Gross Power), petrol air-cooled engine, CYCLONIC dry air filter with interchangeable paper air cartridge	Hydrostatic 2WD Forward gear 0 -11,5 km/h Reverse gear 0 - 7 km/h	13 L	Electromagnetic PTO clutch with blade brake	Single blade with impact-proof floating ends	98 cm	Continuously adjustable at any position from 3.5 to 13.5 cm
CLIMBER AWD 22	Briggs & Stratton Professional 7220 OHV Electric starter with 12V battery 656 cc, double-cylinder, 18 HP (22 HP Gross Power), petrol air-cooled engine, dry air filter with interchangeable paper air cartridge	Hydrostatic 4WD Forward gear 0 - 9 km/h Reverse gear 0 - 8 km/h	13 L	Electromagnetic PTO clutch with blade brake	Single blade with impact-proof floating ends	93 cm	Continuously adjustable at any position from 3.5 to 13.5 cm
CLIMBER AWD 27	Briggs & Stratton Commercial 8270 OHV Electric starter with 12V battery 724 cc, double-cylinder, 22 HP (27 HP Gross Power), petrol air-cooled engine, CYCLONIC dry air filter with interchangeable paper air cartridge	Hydrostatic 4WD Forward gear 0 - 9 km/h Reverse gear 0 - 8 km/h	13 L	Electromagnetic PTO clutch with blade brake	Single blade with impact-proof floating ends	98 cm	Continuously adjustable at any position from 3.5 to 13.5 cm

	Wheels	Seat	Steering radius	Parking brake	Hourly mowing capacity (approx.)	Standard equipment	Weight	
	Puncture-proof front tractor wheel 3.50-6	Damped seat	45 cm	Via lever on the rear wheels	4800 m²/h	Differential lock 4-wheel service brakes Roll-bar Tow hitch Front headlight Fuel level indicator	250 kg	CLIMBER 7.15
	16x6.50-8 rear wheels	with adjustable position			6000 m²/h		255 kg	CLIMBER 7.18
	Puncture-proof front tractor wheel 3.50-6 18x9.50-8 rear wheels	Damped seat with adjustable position	60 cm	Via lever on the rear wheels	7000 m²/h	Differential lock 4-wheel service brakes Roll-bar Tow hitch Front headlight Fuel level indicator Baffle to distribute grass	290 kg	CLIMBER 8.22
	Puncture-proof front tractor wheel 3.50-6 17x8.00-8 rear wheels	Damped seat with adjustable position	38 cm	Via lever on the rear wheels	7200 m²/h	Differential lock 4-wheel service brakes Roll-bar Tow hitch Seat with armrests Fuel level indicator	297 kg	CLIMBER 9.18
					7200 111 /11		311 kg	CLIMBER 9.22
	Puncture-proof front tractor wheel 3.50-6 18x8.50-8 rear wheels	Damped seat with adjustable position	70 cm	Via lever on the rear wheels	8000 m²/h	Differential lock 4-wheel service brakes Foldable roll-bar Tow hitch Fuel level indicator Baffle to distribute grass	358 kg	CLIMBER 9.27
	Puncture-proof front tractor wheel 4.00-8 20x10.00-8 tractor rear wheels	Damped seat with adjustable position	70 cm	Via lever on the rear wheels	7200 m²/h	Differential lock Rear-wheel service brakes Foldable roll-bar Tow hitch Front headlight Fuel level indicator	345 kg	CLIMBER 10 AWD 22
	Puncture-proof front tractor wheel 16x6.50-8 20x10.00-8 tractor rear wheels	Seat with shock-absorbers and weight adjustable. Lumbar adjustment Adjustable seat position	70 cm	Via lever on the rear wheels	7500 m²/h	Differential lock Rear-wheel service brakes Foldable roll-bar Tow hitch Front headlight Fuel level indicator Baffle to distribute grass Adjustable shock-absorbed seat	385 kg	CLIMBER 10 AWD 27

Dimensions







	A cm	B cm	C cm	D cm	E cm
GH 8 - GH 9	97	107	200	70-97	64
CL 62M	98	98	190	71	65
CL 75	99	112	233	85	78,5
CLIMBER 7.15	99	115	190	95	90
CLIMBER 7.18	99	115	190	95	90
CLIMBER 8.22	98	128	196,5	99	95
CLIMBER 9.18	107	119	180	99	96
CLIMBER 9.22	107	119	180	99	96
CLIMBER 9.27	122	142	206	108	104
CLIMBER 10 AWD 22	118,5	142	206	103	104
CLIMBER 10 AWD 27	118,5	142	206	108	104

Values that make the difference beyond the product!



After sales service

The customer care service is aimed at giving fast and effective answers to our customers' requests.

Guarantee and Spare parts Service

Warranty and spare parts service A lifetime guaranteed value

High-quality components quickly available even for 30-year-old machines.

Grillo dealers

Grillo dealers will meet you with quality and courtesy to help you make the right choice according to your needs.



www.grillospa.it

e-mail: grillo@grillospa.it

Tel. (0039) 0547.633111 Fax (0039) 0547.632011 www.grillofrance.fr www.grilloagrigarden.co.uk www.grillodeutschland.de www.grilloaustralia.com.au www.grilloagrigarden.ru

Dealer			